

**Entrance Doors Product Catalogue** 



# Hörmann Geographical Coverage



August Hörmann, company founder, 1886 – 1944

Hermann Hörmann, 1912 – 1994

### Hörmann – a leading global brand of doors

Through nearly a century of innovation and development, Hörmann has become a global leader for door and gate products.

Hörmann has prospered by manufacturing expertly crafted high quality doors with a global footprint that secures our place in the market. German precision, quality, and professionalism are our traditions and are the backbone of our success over the past 80 years.

Hörmann has a network of dozens of highly specialized factories the world over, offering security and care for millions of customers. With innovation at the core of our work, we are proud to have made award-winning strides in technology and quality in our field.

### **HORMANN** Content

Brand Story	4
Brand Strengthes	
Entrance Door Series	
Technical Parameters	-
Schwarzwald Timber Series	
Zugspitze Decoration Series	16
Bodensee Design Series	22
Hörmann Accessories	32
Locks	34
BiSecur Gateway & App	36
Aftersales Services	વડ





Commemoration of 25,000 sold up and over garage door models in 1957. This classic Hörmann product became the solid foundation that built our success today - over 10 million door sales later



Hörmann garage door in the 1950's. Its unique design made operation quick and effortless.

# **LE** Einen guten Namen muss man sich erarbeiten A good reputation must be earned

August Hörmann (1886–1944)

——Founder of Hörmann Group

# SECURITY AND CARE IN EACH DETAIL COMPETENCE MAKES GOOD QUALITY

OUR MAJOR STRENGTHES RENOWNED ACROSS THE WORLD:

## Precision and Innovation for product development

Our continuous improvement in every detail and constant focus in research and development are the cores to maintaining premium quality. Due to our globally leading development teams of superior competence, we achieve hundreds of technological innovations each year to maintain competitive advantage and offer greater security for more and more homes across the world.

### **Excellent services throughout**

We pursue perfection with highly professional and experienced service staff and stay closely in touch with customers to provide tailor made door solutions including design, installation and aftersales service.

# Globally leading production process and technology

Each of our specialized factory are equipped with advanced processing equipment for manufacturing.

Highly automated production lines ensure high quality products and individualized solutions for different customers.

### Reliable quality assurance

Our internal and external quality control systems guarantee product quality. We aim at continuous learning and improving through services. Customers are the everlasting drive for ongoing improvements.



WE CAN
OFFER YOU...

# **Entrance Door** product series

We keep identifying and understanding the needs of our customers. Variety of design styles for variety of customer groups.









# **Schwarzwald** Timber Series

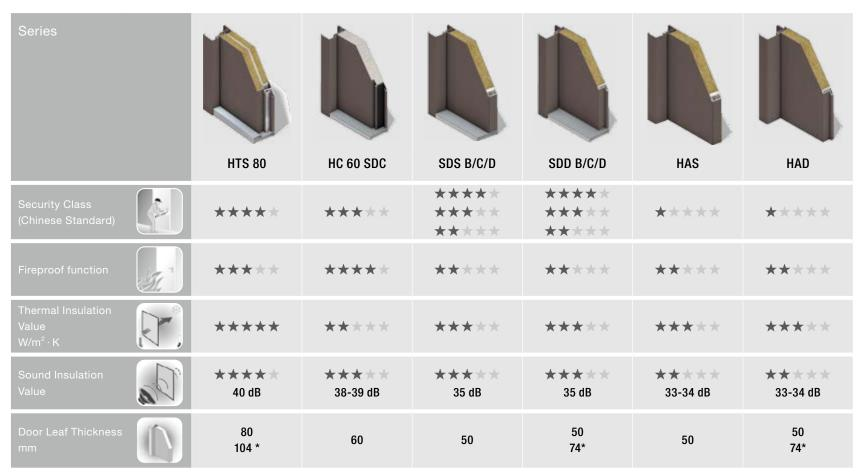
The Schwarzwald model features classic timber patterns that never go out of style.

# **Zugspitze Decoration Series**

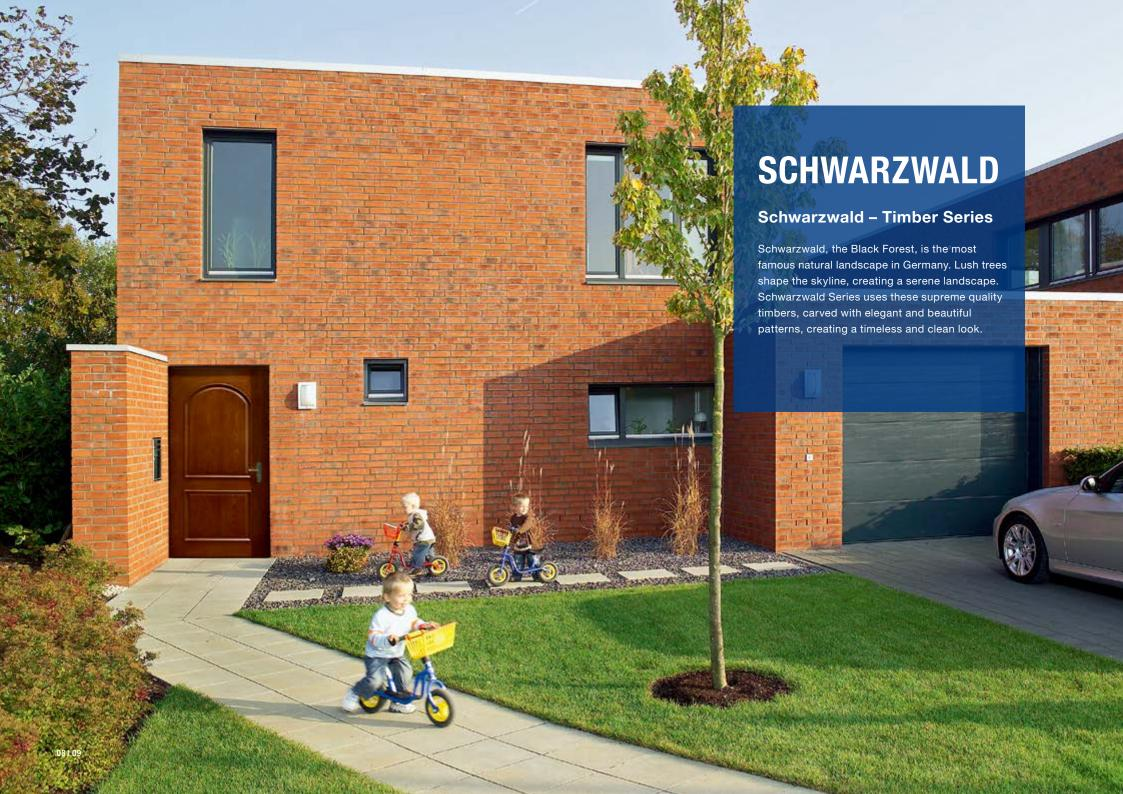
The Zugspitze line is diverse and characterized by smooth lines and classic yet modern attitude.

# **Bodensee** Design Series

Bodensee door is a perfect marriage of exquisite feature integration and German craftsmanship.



\*Schwarzwald --- the thickness of door leaf will change according to different door types.





Model: Type C Handle set: B-200

### **Schwarzwald Series**

A perfect combination of supreme German quality and soft timber in a come in a variety of patterns to suit any style.



# IMPECCABLE QUALITY EXQUISITE DETAILS

Consistent, German quality

**Exquisite detailing** 

Classic timber

Multi-point security locks feature a unique mute design that enhanes security and convenience.







Model: Type A Handle set: D-110 (special)



Model: Type D Handle set: B-200



Model: Type H Handle set: D-110 (special)



Model: Type C Handle set: B-150



Model: Type I
Handle set: D-110(special)



Model: Type B Handle set: B-200



Model: Type F Handle set: B-300



Model: Type A
Handle set: Special



Model: Type E Handle set: B-200



Model: Type B Handle set: B-100



Model: Type D Handle set: B-200

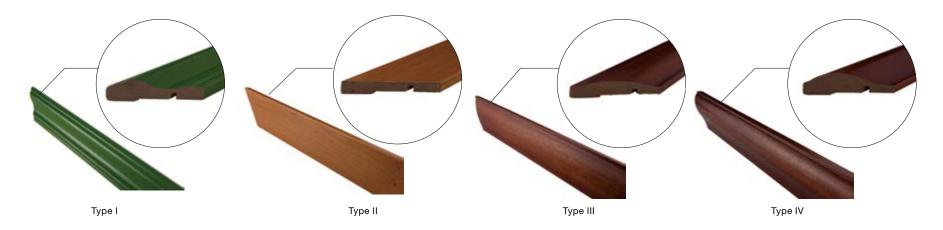


Model: Type G Handle set: D-110 (special)



Model: Type F Handle set: HOE 300

### **Wooden Frame Deco**



### **Timber Surface**







**Deco:** B-01

Leaf color: RAL 9016

Deco surface: Stainless steel/ powder coated

Lever handle: HOE 600

### **Zugspitze Series**

We not only endeavor to offer the best security protection, but also artistic detailing in our designs. With a selection of multiple shapes and colors of premium quality materials, our products come in a variety or styles to complement any preference.



### Stringency in details

*	No detail spared
*	Fire and break-in resistant
*	Elegance in a variety of styles

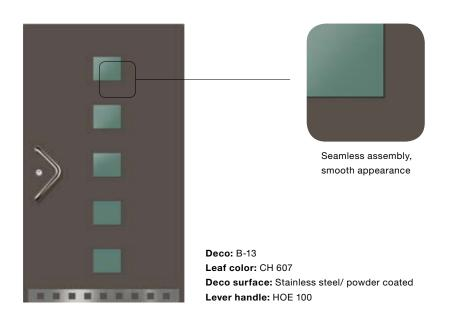








Security locks of different grades meet different levels








Model: B-09 Leaf color: CH 703

Deco surface: Stainless steel/ powder coated

Handle set: HOE 600



Model: B-11 Leaf color: CH 703 Deco surface: Stainless steel Handle set: HOE 300



Model: B-13 Leaf color: CH 607

Deco surface: Stainless steel/ powder coated

Handle set: HOE 100

Advanced electrostatic powder coating technology, full colours and smooth surfaces; no organic solvents, environmentally friendly and healthy. Close to 200 RAL colours to choose from, satisfying various needs.





Model: B-03 Leaf color: Golden oak Deco surface: Powder coated Handle set: HOE 800



Model: B-06
Leaf color: RAL 3020
Deco surface: Stainless steel
Powder coated
Handle set: HOE 300



Model: B-08 Leaf color: RAL 9005 Deco surface: Powder coated Handle set: G-160



Model: B-04
Leaf color: RAL 9016
Deco surface: Stainless steel
Powder coated
Handle set: HOE 600



Model: B-12 Leaf color: CH 607 Deco surface: Stainless steel Handle set: HOE 600



Model: B-01
Leaf color: RAL 9016
Deco surface: Stainless steel
Powder coated
Handle set: HOE 600



Model: B-03
Leaf color: Meran apple
Deco surface: Powder coated
Handle set: HOE 300







Leaf color: CH 304 Handle set: K-130



Model: Type A Handle set: HOE 760



Leaf surface: Golden oak Panelled design: Basic 2 Handle set: D-110

Powder coated suface Silkgrain surface Decograin surface

### **Bodensee Series**

### **Powder Coated Surface**

Our powder coating is sprayed evenly on the surface of all door bodies, creating a tight, smooth and glossy colored appearance available in a diverse array of styles.

- 1 safe and environmentally friendly filling materials
- 2 environmentally friendly glue
- 3 high quality galvanized steel sheet
- 4 powder coating





Advanced electrostatic powder coating technology, full colours and smooth surfaces; no organic solvents, environmentally friendly and healthy. Close to 200 RAL colours to choose from, satisfying various needs.





Leaf color: Sculpting in time (white) Handle set: K-130



Leaf color: Matt Copper Handle set: K-130



Leaf surface: CH 703
Panelled design:
Europa round 3
Handle set: D-110



Leaf color: CH 607 Handle set: G-160



Leaf color: RAL 9002 Panelled design: Kingly Handle set: K-130



**Leaf color:** CH 322 **Panelled design:** Europa vertical 3 **Handle set:** D-110



Leaf color: CH 304
Panelled design:
Rectanglar
Handle set: K-130



Leaf color: RAL 8015

Panelled design: Basic 6

Handle set: G-160

### **Bodensee Series**

### Silkgrain Surface

Silkgrain surface has color embossing on the steel sheet in multiple colors and patterns featuring environmentally friendly materials. A diversity of textures and designs are available on the leaf surface to match any taste, regardless how unique.





Model: Type B Handle set: D-110



Model: Type A Handle set: HOE 760



Model: Type C Handle set: D-310

### **Bodensee Series**

### **Decograin Surface**

High quality German-made timber surface and the exquisite technology create a classic look sure to last a lifetime.





**Leaf surface:** Mahogany **Panelled design:** Basic 6 **Handle set:** G-160



**Leaf surface:** Dark mahogany **Panelled design:** Europa vertical 3 **Handle set:** D-110



Leaf surface: Maren apple Panelled design: Kingly Handle set: K-130



Leaf surface: Wallis Plum Natural
Panelled design: Rectanglar
Handle set: K-130



Leaf surface: Kings oak

Panelled design: Europa round 3

Handle set: D-110



**Leaf surface:** Hungary ash cognac **Handle set:** K-130



























RAL 8003



Meran apple



RAL 8004



Horizontal oak dark



RAL 8019


### Color matching door frame Decograin effect surface leafs

Colorful door frames bring a lively, artistic look when paired with the simple timber surface.





### Handle bar





### **Secure your family**

To achieve the highest levels of safety and security, high quality security locks are used in the entrance door.

Both mechanical and and electronic locks are available to meet your individual needs.

Electronic locks come with an optional fingerprint reader or pass code function for added security, bringing even greater protection to those you love.

Mechanical locks have break-in resistant technology that are immune to electromagnetic interference.





# Fingerscan Access + Keypad Double Guarantee Top Security

Our research and development team continuously follows technological developments to meet the needs of intelligent homes, offers fingerscan access, keypad and many other intelligent unlocking methods. Fingerscan is used to replace traditional keys with compact and nice control unit. Keypad and electronic lock are integrated, offering perfect automatic unlocking. The setup is secure and simple.

### Convenience --

With one simple swipe of your finger, the door is open.

### Ease--

Internationally leading fingerscan verification technology can remember every scan and behavioral difference in scanning your fingerscan or changes in the fingerscan of your kids.

No worry about forgetting the keys any more.

### Absolute security --

A key you can never misplace.

### Intelligent remote control Anytime Anywhere

We are dedicated to technologies that enhance your quality of life. Our BiSecur App will update the current status of your doors anytime, anywhere. The door can be easily opened and closed once the App is activated.

# Remote control Real-time checking

After downloading the BiSecur App on mobile phone or tablet system, you can open the entrance door, garage door or gate easily with your mobile phone or tablet. The App also shows the position of your garage door and gate so that you can remotely check in real-time.

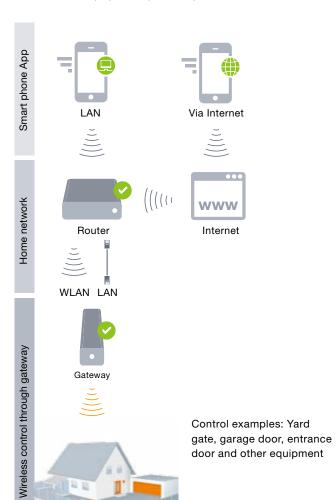
### **Digital Verification**

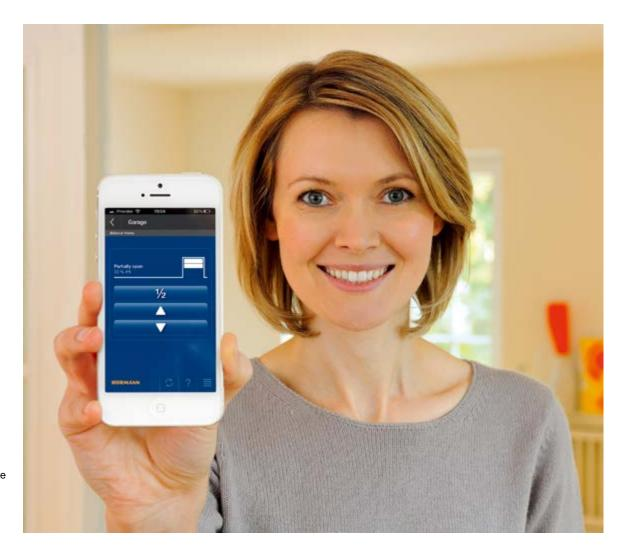
Simply register your gateway and your smart phone or tablet on our BiSecur webpage for Internet powered control anywhere in the world. One-time registration is convenient while also providing the highest data security.



### **BiSecur**

Bisecur Gateway system sync with your home network







Our expert sales team provides technical and design consultation, installation, and testing on your schedule. Our service network is established nationwide and across the Asia-Pacific region and offers professional after-sales services 24 hours a day.



We provide a complete range of solutions with all the additional support you need to install our high quality products.



### **Interior Door Series**

Interior doors made of steel and timber are all light and endurable, environmentally friendly and of excellent appearance that will bring you the best lifestyle experience.



### **Garage Doors**

Perfectly match your personal architectural style: sectional doors with colorful coatings or Decograin surface.



### **Garage Door and Gate Motor**

Enjoy extra convenience and security: Hörmann operators for garage doors and entrance gates.

This brochure contains some non standard-model Hörmann door types. Actual color may vary from actual Hörmann samples. Copyright Hörmann Group, no part of this brochure may be reproduced without permission. Contents subject to change.



Distributor				